

## Snapshot of the Profession 2020

COMPILED BY GEOFF ADLAM

DESIGNED BY
SOPHIE MELLIGAN
AND ANDREW JACOMBS

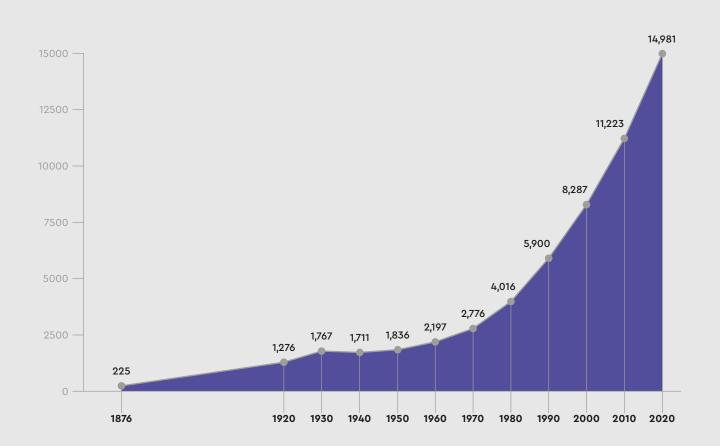
At 1 May 2020, New Zealand's legal profession - like the rest of the country - had spent three days in Level 3 lockdown after nearly five weeks at Level 4. Just under 15,000 lawyers held practising certificates, of whom 14,039 worked in New Zealand. Lockdown had frozen many things, including new entrants to the profession: the newest lawyers in the country were the 35 who had been admitted on 20 March 2020 and subsequently taken out practising certificates. COVID-19 has slowed the increase, but it hasn't put a stop to the overall growth in the number of lawyers, however. At 1 May 2020 there were 353 more New Zealand-based lawyers than a year previously, a growth of 2.6%.

This Snapshot draws on information held by the New Zealand Law Society | Te Kāhui Ture o Aotearoa in its role of regulator of the practice of law. Historical statistics are taken from New

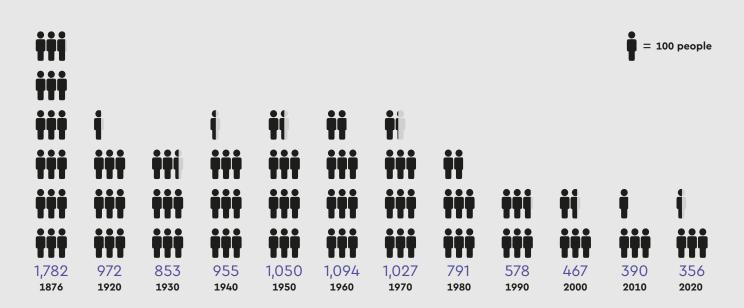
Zealand Law Society annual reports. Care has been taken to present the information in such a way that identification of individuals or organisations is not possible.

In 1876, The Jurist stated that New Zealand had 225 lawyers. This gave the country one lawyer for every 1,782 people. The number of lawvers has grown at a faster rate than New Zealand's population since the end of World War II. The number of people per lawyer rose from the mid-1920s until it peaked in 1943 at 1277.8 people for every lawyer. From then the proportion of lawyers started to increase, gaining momentum from the mid-1970s. The introduction of the Lawyers and Conveyancers Act 2006 meant that lawyers who were based overseas could hold a New Zealand practising certificate, but they have been omitted from the 2010 and 2020 figures for the purposes of comparison.

### Lawyers based in New Zealand



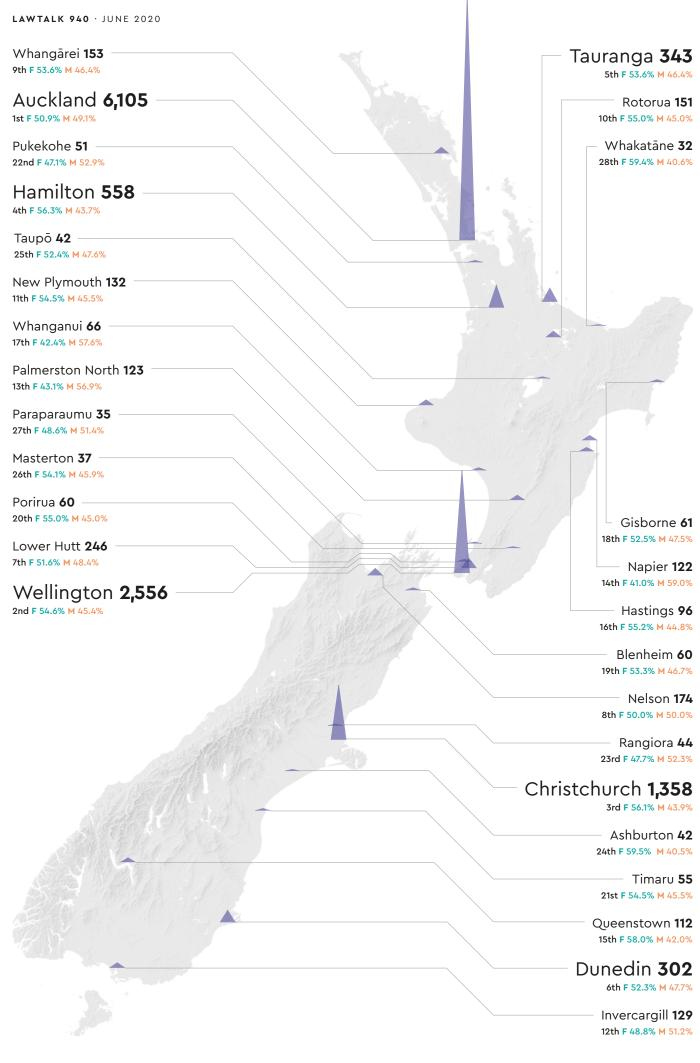
## People per lawyer in New Zealand



## New Zealand practising certificate holders

Wellington         231         1,256         1,030         39         2,556*         1,395         1,166           Christchurch         149         220         962         27         1,358         762         599           Hamilton         72         99         375         12         558         314         244           Tauranga         44         53         243         3         343         184         155           Dunedin         44         47         206         5         302         158         144           Lower Hutt         4         90         163         9         246         127         115           Nelson         10         16         148         0         174         87         88           Whangarei         19         16         116         2         153         82         77           Rotorua         16         18         116         1         151         83         66           New Plymouth         11         16         102         3         132         72         66           Inwercargill         6         7         114         2         129	Centre	Barristers	In-house	Law Firms	Unknown	Total	Female	Male
Christchurch         149         220         962         27         1,358         762         59           Hamilton         72         99         375         12         558         314         244           Tauranga         44         53         243         3         343         184         155           Dunedin         44         47         206         5         302         158         144           Lower Hutt         4         90         143         9         246         127         115           Nelson         10         16         148         0         174         87         88           Whangarei         19         16         116         2         153         82         77           Rotorua         16         18         116         1         151         83         66           New Plymouth         11         16         102         3         132         72         66           Invercargill         6         7         114         2         129         63         66           Palmerston North         5         13         103         2         123         53 <td>Auckland</td> <td>890</td> <td>1,319</td> <td>3,821</td> <td>75</td> <td>6,105*</td> <td>3,107</td> <td>2,997</td>	Auckland	890	1,319	3,821	75	6,105*	3,107	2,997
Hamilton         72         99         375         12         558         314         244           Tauranga         44         53         243         3         343         184         155           Dunedin         44         47         206         5         302         158         144           Lower Hutt         4         90         143         9         246         127         113           Nelson         10         16         148         0         174         87         133           Whangarei         19         16         116         2         153         82         73           Rotorua         16         18         116         1         151         83         66           New Plymouth         11         16         102         3         132         72         66           Invercargill         6         7         114         2         129         63         66           Palmerston North         5         13         103         2         123         53         76           Queenston         5         6         100         1         112         65	Wellington	231	1,256	1,030	39	2,556*	1,395	1,160
Tauranga         44         53         243         3         343         184         155           Dunedin         44         47         206         5         302         158         144           Lower Hutt         4         90         143         9         246         127         113           Nelson         10         16         148         0         174         87         83           Whangarei         19         16         116         2         153         82         73           Rotorua         16         18         116         1         151         83         66           New Plymouth         11         16         102         3         132         72         66           Invercargill         6         7         114         2         129         63         66           Palmerston North         5         13         103         2         123         53         76           Queenstown         5         6         100         1         112         65         46           Hastings         8         12         75         1         96         53         43	Christchurch	149	220	962	27	1,358	762	596
Dunedin         44         47         206         5         302         158         144           Lower Hutt         4         90         143         9         246         127         113           Nelson         10         16         148         0         174         87         83           Whangarei         19         16         116         2         153         82         77           Rotorua         16         18         116         1         151         83         66           New Plymouth         11         16         102         3         132         72         66           Invercargill         6         7         114         2         129         63         66           Palmerston North         5         13         103         2         123         53         77           Queenstown         5         6         100         1         112         65         43           Hastings         8         12         75         1         96         53         43           Whanganui         7         4         54         1         66         28         36	Hamilton	72	99	375	12	558	314	244
Lower Hutt         4         90         143         9         246         127         113           Nelson         10         16         148         0         174         87         88           Whangārei         19         16         116         2         153         82         73           Rotorua         16         18         116         1         151         83         66           New Plymouth         11         16         102         3         132         72         66           Invercargill         6         7         114         2         129         63         66           Palmerston North         5         13         103         2         123         53         77           Appier         14         19         88         1         122         50         77           Queenstown         5         6         100         1         112         65         44           Hastings         8         12         75         1         96         53         43           Whanganui         7         4         54         1         66         28         33	Tauranga	44	53	243	3	343	184	159
Nelson         10         16         148         0         174         87         8           Whangārei         19         16         116         2         153         82         73           Rotorua         16         18         116         1         151         83         66           New Plymouth         11         16         102         3         132         72         66           Invercargill         6         7         114         2         129         63         66           Palmerston North         5         13         103         2         123         53         70           Aspier         14         19         88         1         122         50         73           Queenstown         5         6         100         1         112         65         44           Hastings         8         12         75         1         96         53         44           Whanganui         7         4         54         1         66         28         33           Gisborne         1         7         53         0         61         32         22	Dunedin	44	47	206	5	302	158	144
Whangårei         19         16         116         2         153         82         73           Rotorua         16         18         116         1         151         83         66           New Plymouth         11         16         102         3         132         72         66           Invercargill         6         7         114         2         129         63         66           Palmerston North         5         13         103         2         123         53         70           Napier         14         19         88         1         122         50         73           Queenstown         5         6         100         1         112         65         43           Hastings         8         12         75         1         96         53         44           Whanganui         7         4         54         1         66         28         33           Gisborne         1         7         53         0         61         32         22           Blenheim         9         5         45         1         60         33         23	Lower Hutt	4	90	143	9	246	127	119
Rotorua         16         18         116         1         151         83         66           New Plymouth         11         16         102         3         132         72         66           Invercargill         6         7         114         2         129         63         66           Palmerston North         5         13         103         2         123         53         77           Napier         14         19         88         1         122         50         77           Queenstown         5         6         100         1         112         65         43           Hastings         8         12         75         1         96         53         43           Whanganui         7         4         54         1         66         28         33           Gisborne         1         7         53         0         61         32         22           Blenheim         9         5         45         1         60         32         23           Porirua         7         19         32         2         60         33         23 <tr< td=""><td>Nelson</td><td>10</td><td>16</td><td>148</td><td>0</td><td>174</td><td>87</td><td>87</td></tr<>	Nelson	10	16	148	0	174	87	87
New Plymouth         11         16         102         3         132         72         66           Invercargill         6         7         114         2         129         63         66           Palmerston North         5         13         103         2         123         53         77           Napier         14         19         88         1         122         50         73           Queenstown         5         6         100         1         112         65         43           Hastings         8         12         75         1         96         53         44           Whanganui         7         4         54         1         66         28         36           Gisborne         1         7         53         0         61         32         22           Blenheim         9         5         45         1         60         32         22           Porirua         7         19         32         2         60         33         23           Pukekohe         2         4         45         0         51         24         22	Whangārei	19	16	116	2	153	82	71
Napier	Rotorua	16	18	116	1	151	83	68
Palmerston North         5         13         103         2         123         53         70           Napier         14         19         88         1         122         50         77           Queenstown         5         6         100         1         112         65         46           Hastings         8         12         75         1         96         53         43           Whanganui         7         4         54         1         66         28         36           Gisborne         1         7         53         0         61         32         25           Blenheim         9         5         45         1         60         32         26           Porirua         7         19         32         2         60         33         22           Timaru         2         3         49         1         55         30         22           Pukekohe         2         4         45         0         51         24         22           Rangiora         4         3         37         0         44         21         23           Maste	New Plymouth	11	16	102	3	132	72	60
Napier         14         19         88         1         122         50         72           Queenstown         5         6         100         1         112         65         42           Hastings         8         12         75         1         96         53         43           Whanganui         7         4         54         1         66         28         33           Gisborne         1         7         53         0         61         32         22           Blenheim         9         5         45         1         60         32         22           Porirua         7         19         32         2         60         33         22           Pukekohe         2         4         45         0         51         24         22           Rangiora         4         3         37         0         44         21         23           Ashburton         1         4         36         1         42         25         13           Taupō         4         4         34         0         42         22         26           Masterton	Invercargill	6	7	114	2	129	63	66
Queenstown       5       6       100       1       112       65       47         Hastings       8       12       75       1       96       53       43         Whanganui       7       4       54       1       66       28       33         Gisborne       1       7       53       0       61       32       29         Blenheim       9       5       45       1       60       32       23         Porirua       7       19       32       2       60       33       22         Pukekohe       2       4       45       0       51       24       23         Rangiora       4       3       37       0       44       21       23         Ashburton       1       4       36       1       42       25       13         Taupō       4       4       34       0       42       22       20         Masterton       5       1       31       0       37       20       13         Paraparaumu       8       4       21       2       35       17       14         Whakatāne	Palmerston North	5	13	103	2	123	53	70
Hastings 8 12 75 1 96 53 43	Napier	14	19	88	1	122	50	72
Whanganui         7         4         54         1         66         28         38           Gisborne         1         7         53         0         61         32         29           Blenheim         9         5         45         1         60         32         22           Porirua         7         19         32         2         60         33         22           Timaru         2         3         49         1         55         30         23           Pukekohe         2         4         45         0         51         24         22           Rangiora         4         3         37         0         44         21         23           Ashburton         1         4         36         1         42         25         17           Taupō         4         4         34         0         42         22         20           Masterton         5         1         31         0         37         20         13           Whakatāne         0         3         28         1         32         19         13           Other centres	Queenstown	5	6	100	1	112	65	47
Gisborne       1       7       53       0       61       32       25         Blenheim       9       5       45       1       60       32       28         Porirua       7       19       32       2       60       33       27         Timaru       2       3       49       1       55       30       28         Pukekohe       2       4       45       0       51       24       27         Rangiora       4       3       37       0       44       21       23         Ashburton       1       4       36       1       42       25       17         Taupō       4       4       34       0       42       22       20         Masterton       5       1       31       0       37       20       17         Paraparaumu       8       4       21       2       35       17       18         Whakatāne       0       3       28       1       32       19       13         Other centres       96       78       593       24       794       416       378         NZ-based </td <td>Hastings</td> <td>8</td> <td>12</td> <td>75</td> <td>1</td> <td>96</td> <td>53</td> <td>43</td>	Hastings	8	12	75	1	96	53	43
Blenheim       9       5       45       1       60       32       28         Porirua       7       19       32       2       60       33       22         Timaru       2       3       49       1       55       30       25         Pukekohe       2       4       45       0       51       24       22         Rangiora       4       3       37       0       44       21       23         Ashburton       1       4       36       1       42       25       17         Taupō       4       4       34       0       42       22       20         Masterton       5       1       31       0       37       20       17         Paraparaumu       8       4       21       2       35       17       18         Whakatāne       0       3       28       1       32       19       13         Other centres       96       78       593       24       794       416       378         NZ-based       1,674       3,346       8,800       216       14,039*       7,374       6,663      <	Whanganui	7	4	54	1	66	28	38
Porirua         7         19         32         2         60         33         2           Timaru         2         3         49         1         55         30         25           Pukekohe         2         4         45         0         51         24         25           Rangiora         4         3         37         0         44         21         23           Ashburton         1         4         36         1         42         25         13           Taupō         4         4         34         0         42         22         20           Masterton         5         1         31         0         37         20         13           Paraparaumu         8         4         21         2         35         17         18           Whakatāne         0         3         28         1         32         19         13           Other centres         96         78         593         24         794         416         378           NZ-based         1,674         3,346         8,800         216         14,039*         7,374         6,663 <t< td=""><td>Gisborne</td><td>1</td><td>7</td><td>53</td><td>0</td><td>61</td><td>32</td><td>29</td></t<>	Gisborne	1	7	53	0	61	32	29
Timaru         2         3         49         1         55         30         25           Pukekohe         2         4         45         0         51         24         27           Rangiora         4         3         37         0         44         21         23           Ashburton         1         4         36         1         42         25         17           Taupō         4         4         34         0         42         22         20           Masterton         5         1         31         0         37         20         17           Paraparaumu         8         4         21         2         35         17         18           Whakatāne         0         3         28         1         32         19         13           Other centres         96         78         593         24         794         416         378           NZ-based         1,674         3,346         8,800         216         14,039*         7,374         6,663           Overseas         28         252         628         34         942         486         456 <td>Blenheim</td> <td>9</td> <td>5</td> <td>45</td> <td>1</td> <td>60</td> <td>32</td> <td>28</td>	Blenheim	9	5	45	1	60	32	28
Pukekohe       2       4       45       0       51       24       22         Rangiora       4       3       37       0       44       21       23         Ashburton       1       4       36       1       42       25       17         Taupō       4       4       34       0       42       22       20         Masterton       5       1       31       0       37       20       17         Paraparaumu       8       4       21       2       35       17       18         Whakatāne       0       3       28       1       32       19       13         Other centres       96       78       593       24       794       416       378         NZ-based       1,674       3,346       8,800       216       14,039*       7,374       6,663         Overseas       28       252       628       34       942       486       456	Porirua	7	19	32	2	60	33	27
Rangiora       4       3       37       0       44       21       23         Ashburton       1       4       36       1       42       25       13         Taupō       4       4       34       0       42       22       20         Masterton       5       1       31       0       37       20       13         Paraparaumu       8       4       21       2       35       17       18         Whakatāne       0       3       28       1       32       19       13         Other centres       96       78       593       24       794       416       378         NZ-based       1,674       3,346       8,800       216       14,039*       7,374       6,663         Overseas       28       252       628       34       942       486       456	Timaru	2	3	49	1	55	30	25
Ashburton 1 4 36 1 42 25 17 Taupō 4 4 34 0 42 22 22 Masterton 5 1 31 0 37 20 17 Paraparaumu 8 4 21 2 35 17 18 Whakatāne 0 3 28 1 32 19 13 Other centres 96 78 593 24 794 416 378 NZ-based 1,674 3,346 8,800 216 14,039* 7,374 6,663 Overseas 28 252 628 34 942 486 456	Pukekohe	2	4	45	0	51	24	27
Taupō         4         4         4         34         0         42         22         20           Masterton         5         1         31         0         37         20         17           Paraparaumu         8         4         21         2         35         17         18           Whakatāne         0         3         28         1         32         19         13           Other centres         96         78         593         24         794         416         378           NZ-based         1,674         3,346         8,800         216         14,039*         7,374         6,663           Overseas         28         252         628         34         942         486         456	Rangiora	4	3	37	0	44	21	23
Masterton       5       1       31       0       37       20       17         Paraparaumu       8       4       21       2       35       17       18         Whakatāne       0       3       28       1       32       19       13         Other centres       96       78       593       24       794       416       378         NZ-based       1,674       3,346       8,800       216       14,039*       7,374       6,663         Overseas       28       252       628       34       942       486       456	Ashburton	1	4	36	1	42	25	17
Paraparaumu       8       4       21       2       35       17       18         Whakatāne       0       3       28       1       32       19       13         Other centres       96       78       593       24       794       416       378         NZ-based       1,674       3,346       8,800       216       14,039*       7,374       6,663         Overseas       28       252       628       34       942       486       456	Taupō	4	4	34	0	42	22	20
Whakatāne         0         3         28         1         32         19         13           Other centres         96         78         593         24         794         416         378           NZ-based         1,674         3,346         8,800         216         14,039*         7,374         6,663           Overseas         28         252         628         34         942         486         456	Masterton	5	1	31	0	37	20	17
Other centres         96         78         593         24         794         416         378           NZ-based         1,674         3,346         8,800         216         14,039*         7,374         6,665           Overseas         28         252         628         34         942         486         456	Paraparaumu	8	4	21	2	35	17	18
NZ-based 1,674 3,346 8,800 216 <b>14,039*</b> 7,374 6,665 Overseas 28 252 628 34 <b>942</b> 486 456	Whakatāne	0	3	28	1	32	19	13
Overseas 28 252 628 34 <b>942</b> 486 456	Other centres	96	78	593	24	794	416	378
	NZ-based	1,674	3,346	8,800	216	14,039*	7,374	6,663
Total 1,702 3,598 9,428 250 <b>14,981*</b> 7,860 7,119	Overseas	28	252	628	34	942	486	456
	Total	1,702	3,598	9,428	250	14,981*	7,860	7,119

\*Total includes Gender Diverse lawyers.



## Gender

Women make up 52.5% of 14,039 New Zealand-based lawyers. Women outnumbered men for the first time in January 2018. Over 60% of people admitted as lawyers in New Zealand are women. If this rate continues – and it shows no sign of slowing – women will comprise around 60% of the profession by 2030. Of lawyers currently in practice, just under 46% of women have been in practice for

10 years or less, compared with 31% of men – and 62% of all lawyers who have been admitted in the last decade are women. Of course that needs to be balanced against the fact that women make up just 34% of directors and partners in firms with more than one lawyer, and slightly under 23% of Queen's Counsel.

Information on lawyer gender was first collected by the Law Society in 1977.

In that year there were 168 practising women lawyers – just 4.6% of the profession. The first information on admission of women as barristers and solicitors of the High Court is available for 1980. The tipping point was in 1993, when more women were admitted than men for the first time. It took another 24 years before there were more women lawyers than men.

#### PROPORTION OF WOMEN PRACTISING IN NEW ZEALAND



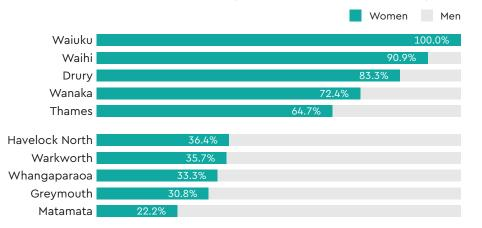
#### PROPORTION OF WOMEN ADMISSIONS IN NEW ZEALAND



#### Proportion of women

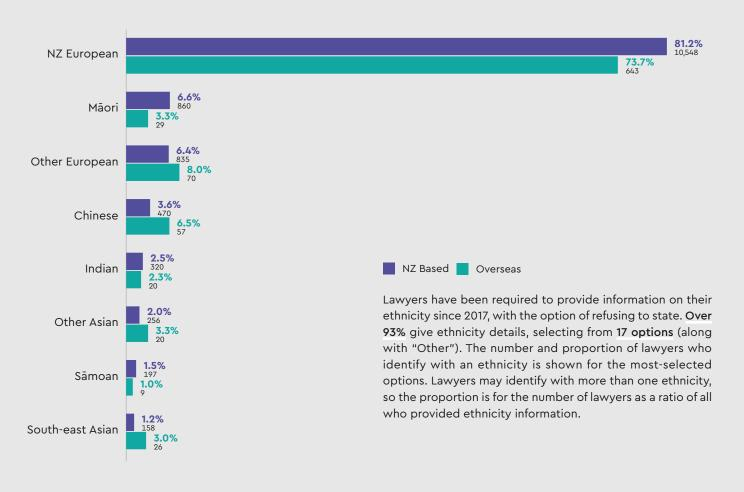
On a population centre basis, there is a wide variation in the gender balance. In centres with 10 or more lawyers this ranges from Waiuku's all-woman legal profession to male-heavy Matamata. There were 56 centres with 10 or more lawyers, and of these 34 had a majority of women, there were equal numbers in 2, and there was a majority of men in 21.

## CENTRES WITH THE HIGHEST AND LOWEST PROPORTION OF WOMEN LAWYERS (MORE THAN 10 LAWYERS)



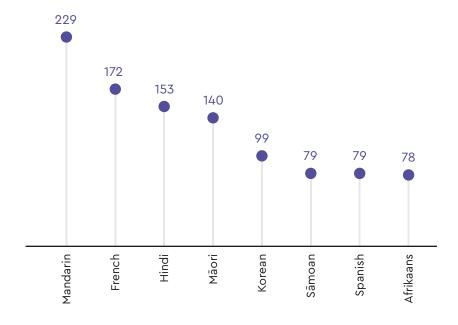
## **Ethnicity**

#### PROPORTION OF LAWYERS NZ BASED AND OVERSEAS BY ETHNICITY



## Language

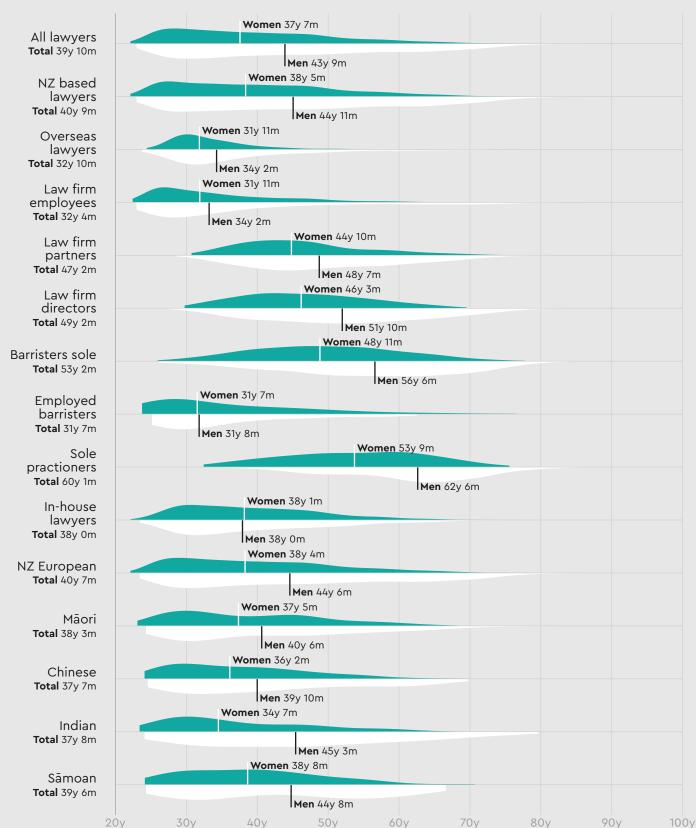
Lawyers are given the option of stating which languages they speak. Just under 65% leave this blank, meaning the information is very indicative only – although it is likely that those who are proficient in a language other than English would favour including this in the information held on the Register of Lawyers. Four lawyers selected New Zealand's other official language, New Zealand Sign Language. Apart from English (selected by 4,597) the most-selected languages for New Zealand-based lawyers are:



## Age and Experience

It is optional to disclose your age to the Law Society, and the older lawyers tend to be more wary about doing this. Overall, just under 85% of lawyers have shared their age. The oldest practising lawyer in New Zealand is aged 92 and the youngest turned 22 a couple of months ago.





## Time in practice from admission

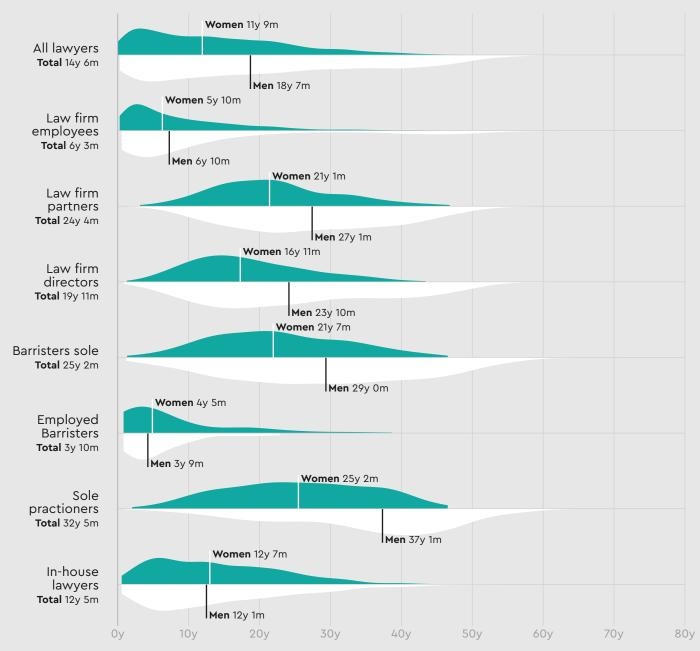
Information from the last decade indicates that most New Zealand lawyers spend around 40 to 45 years in practice, and quite a few seem to stop renewing their practising certificates at the age of 68. The data available doesn't track lawyers who step down from partnership or directorships to become consultants and often reduce their work hours to focus on a few clients (then showing up

in the "employed lawyer" data). At 1 May 2020, the median time in practice for all New Zealand-based lawyers was 15 years and 2 months, while lawyers based overseas had a median time in practice of 7 years and 6 months. The data used does not take account of time when a lawyer was not practising (for example, away on parental leave, time out, overseas, or other reasons).

## **Hours worked**

The New Zealand Law Society and Niche Legal Salary Survey 2018 focused on employed lawyers only. It found that 85% of respondents worked full-time (over 37.5 hours a week) – 96% of men and 80% of women. Of those who worked part-time, 52% worked 21 to 30 hours, with 30% working more than 30 hours. Slightly more (86%) private practice lawyers worked full-time than in-house lawyers (84%). Lawyers working in smaller centres – 22% – were more likely to work part-time.

#### MEDIAN TIME IN PRACTICE FROM ADMISSION



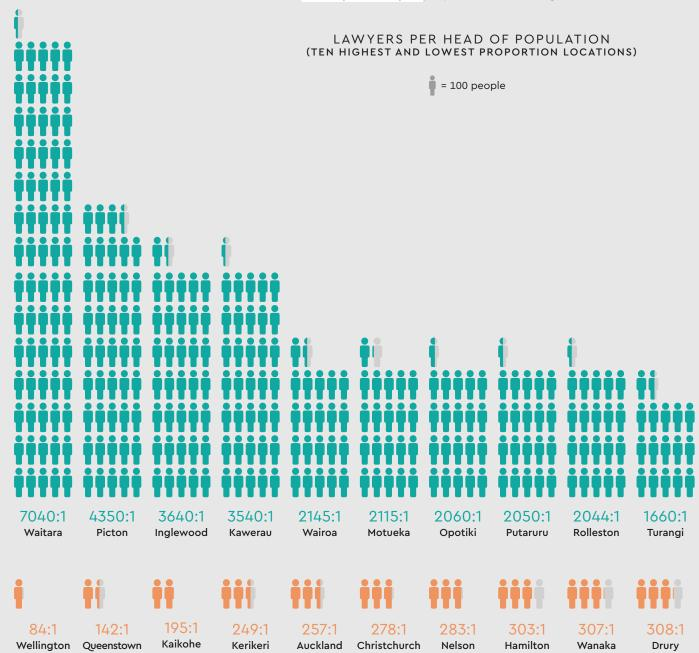
## Locations

Lawyers work in over 150 separate communities around New Zealand and lawyers with New Zealand practising certificates are working in 47 countries overseas. While lawyers may provide services in more than one location, the information shows the place which appears on the Register of Lawyers.

## Lawyers per head of population

The population is calculated on that of the urban area and is sourced from Statistics New Zealand's estimates at 31 March 2020, when the total estimated resident population was 5,002,100. This gave one lawyer for every 356.4 people. Wellington's large contingent of in-house lawyers puts it well ahead of the rest of the country when looking at the ratio of lawyers to population. Taking out the in-house lawyers effectively doubles its ratio from one lawyer to every 84 people

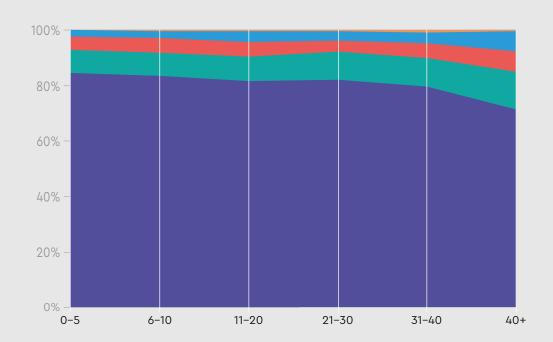
to one for every 161. At the other end, a number of communities are not well served in permanent lawyer numbers. Waitara has just one for its estimated 7,040 people, but is only 15 km from New Plymouth. Kaikōura no longer has a permanent lawyer, while the Chatham Islands now does have a lawyer. New Zealand's relatively small size means that a town with lawyers is not all that far away from anywhere, and a number of firms usually provide regular scheduled services where lawyers are thin on the ground.



## Location of lawyers since admission

It is clear that New Zealand lawyers are clustered in the larger population centres, where the legal work is found. Just over 54% of New 7ealanders live in seven major urban areas, but 81.9% of lawyers are based there. Mapping lawyers to Statistics New Zealand's 2018 Statistical Standard for Geographic Areas shows that the shorter the time in practice, the more likely a lawyer is to be found in a large population centre -84.8% of lawyers in their first five years are based in the major urban areas, compared with 71.5% of lawyers who have practised for over 40 years. Areas classified as "rural" are the home to around 750,000 New Zealanders - but just 34 lawyers.

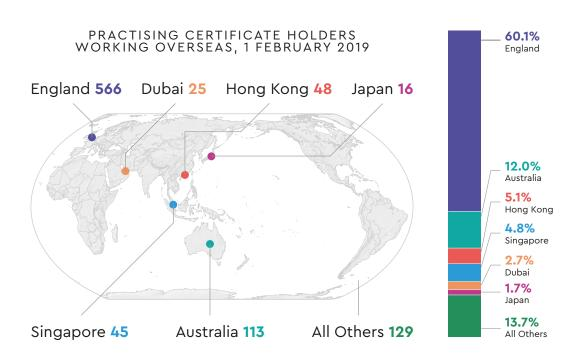
#### LAWYERS AT 1 MAY 2020 BY YEARS SINCE ADMISSION



Area	Population	0-5	6-10	11-20	21-30	31-40	40+	Total
■ Major urban	100,000+	84.8%	83.6%	81.8%	81.9%	79.9%	71.5%	81.9%
■ Large urban	30,000-99,999	8.3%	8.1%	8.8%	10.4%	9.9%	13.4%	9.3%
■ Medium urban	10,000-29,999	4.5%	5.4%	5.3%	4.1%	5.6%	7.3%	5.1%
■ Small urban	1,000-9,999	2.4%	2.4%	3.9%	3.5%	3.7%	7.6%	3.5%
■ Rural		0.0%	0.5%	0.2%	0.1%	0.9%	0.1%	0.2%

## Lawyers based overseas

Over half the lawyers with New Zealand practising certificates who are working overseas are in England, with most in London. Most (67%) work for law firms, with 27% working in-house, and 69.6% are 10 years or less out from admission (compared to 38.6% of New Zealand-based lawyers).



## **Types of Practice**

Lawyers may practise in three different ways: as barristers and solicitors, as barristers sole, and as in-house lawyers. Each of those categories may be subdivided

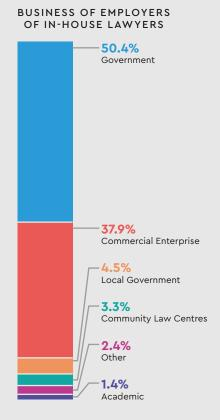
#### **Barristers**

At 1 May there were 1674 lawyers practising as barristers – 11.9% of New Zealand-based lawyers. Of these, 1517 were barristers sole – who included 137 Queen's Counsel – and 157 were employed barristers who worked for barristers sole and were unable to practise on their own account. Barristers are based throughout New Zealand, but are concentrated in a few main centres. Just over three-quarters are in Auckland, Christchurch and Wellington. Men make up 60% of barristers sole, but 62% of employed barristers are women.

#### In-house lawyers

The proportion of lawyers who practise as in-house lawyers has been increasing over the last decade. In-house lawyers now make up 23.8% of New Zealand-based lawyers. Wellington and Auckland dominate, with 77% of all in-house lawyers. While Auckland now has more in-house lawyers than Wellington, the legal profession in Wellington (49.1% of all lawyers) and Lower Hutt (36.6%) still has the highest proportion working in-house.

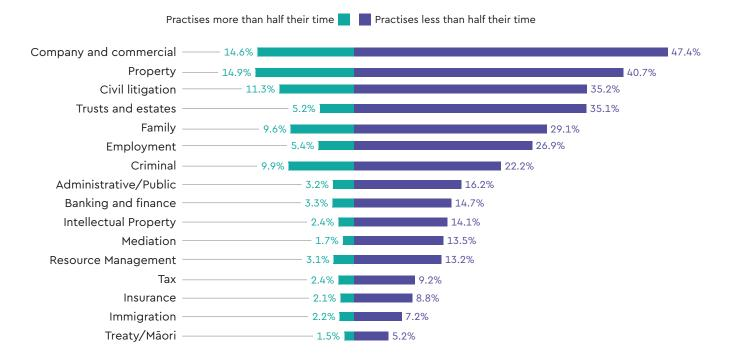
The employers of in-house lawyers can be categorised by several differing functions. Central government employs just over half (including district health boards and the 190 lawyers who work for the Public Defence Service), followed by the corporate sector.



## **Areas of Practice**

Lawyers are asked to give information on the areas in which they practise. Over 72% have provided this, with a large proportion of those who do not having been in practice for 10 years or less. The information in this section shows the proportion of lawyers who have indicated the areas in which they practise. As with past years, the most-practised areas are company and commercial,

property, civil litigation and trusts and estates. Some differences show in the areas practised by gender (with a high proportion of women specialising in family law) and ethnicity.



#### Lawyers in sole practices

For regulatory purposes, lawyers in firms with just one person able to practise on own account are defined as sole practices. However, for the purposes of this Snapshot, firms where there is just one lawyer of any type are considered separately from multi-lawyer firms and are defined as sole practices. Firms with a sole principal and other lawyers can have up to 20 employed lawyers and these have completely different characteristics from single lawyer firms. At 1 May there were 1222 sole practices, of which 769 (62.9%) were run by a male lawyer.

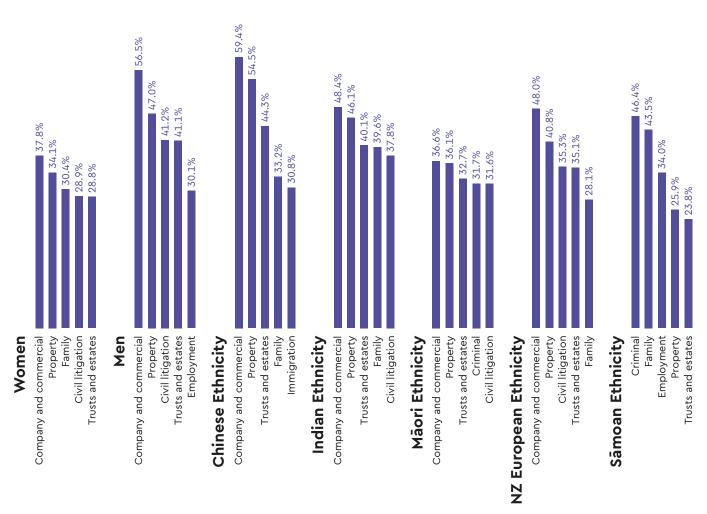
#### "NewLaw" firms

While required to follow the regulatory requirements, several firms have

emerged recently which follow a different operating model from that traditionally followed. As defined by the Australasian Legal Practice Management Association (ALPMA), "NewLaw" is "any model, process, or tool that represents a significantly different approach to the creation or provision of legal services than what the legal profession traditionally has employed." While the firms have an incorporated structure to comply with requirements, they typically supply their lawyers to organisations or other firms and so provide their legal services in a different manner. There are less than a dozen firms operating in this manner, including LOD, Juno Legal, Shift Advisory, Arthur Noble, Extra Law and Avid Legal, but they are a growing group. At 1 May 2020 there were 67 lawyers in "NewLaw" firms, of whom 45 were women.



#### THE MOST-PRACTISED AREAS OF LAW BY GENDER AND ETHNICITY



# Lawyers in multi-lawyer firms

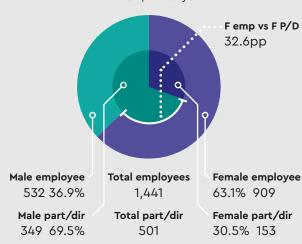
Just under 54% of New Zealand's lawyers work in firms with more than one lawyer. Lawyers who have not yet received the right to practise on their own account who work in law firms are classified as employees. Employees make up 65% of lawyers working in multi-lawyer firms, while the remainder are directors (10%) or partners (25%).

Women lawyers now outnumber men in multi-lawyer firms, making up 52% of all lawyers. However, 22.9% of the women are partners or directors, compared to 48.8% of the men.

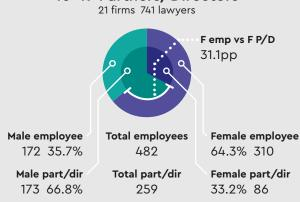
# F emp vs F P/D 28.3pp Percentage point difference between % of female partners/directors and % of female employees



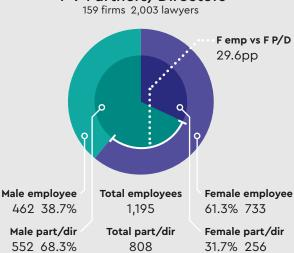
## 20+ Partners/Directors 14 firms 1,942 lawyers



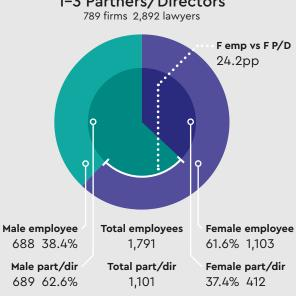
## 10-19 Partners/Directors



## 4-9 Partners/Directors



## 1-3 Partners/Directors



## Some Census 2018 information

According to the 2018 Census, a majority of New Zealand's lawyers earn over \$100,000 a year, are New Zealand European, were born here, and have no religion. The census had its ups and downs, with problems arising from the "digital-first" approach. Some information from the 2018

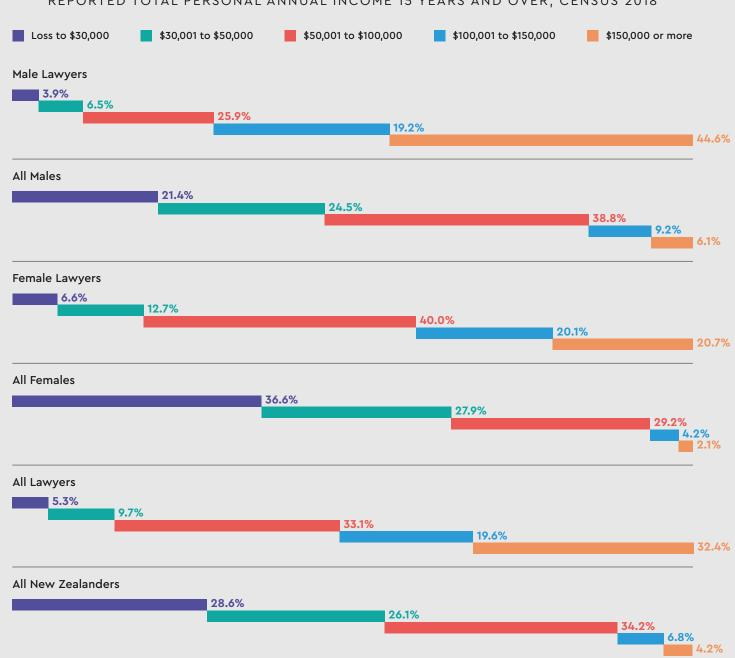
Census relating to the legal profession has been obtained from Statistics NZ. Given the problems, only information where Statistics NZ rated "high quality" was purchased. Statistics NZ staff were very helpful during this process.

The information covers those people

who completed the census and described themselves as barrister, solicitor or intellectual property lawyer. The numbers involved are close to those held on the Register of Lawyers and are provided on an "as is, where is" basis.

#### Income

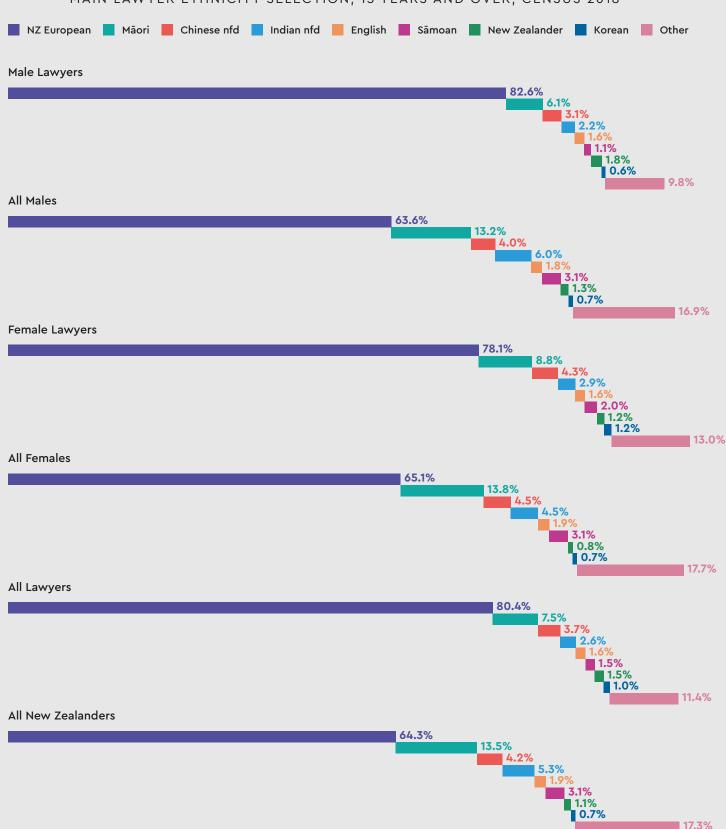




### **Ethnicity**

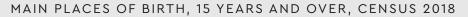
Law Society information on ethnicity is included elsewhere, but the Census 2018 results provide a comparison with all New Zealanders, aged 15 and over. It is important to note that the youngest lawyer in New Zealand is aged 22, so the comparison is indicative only.

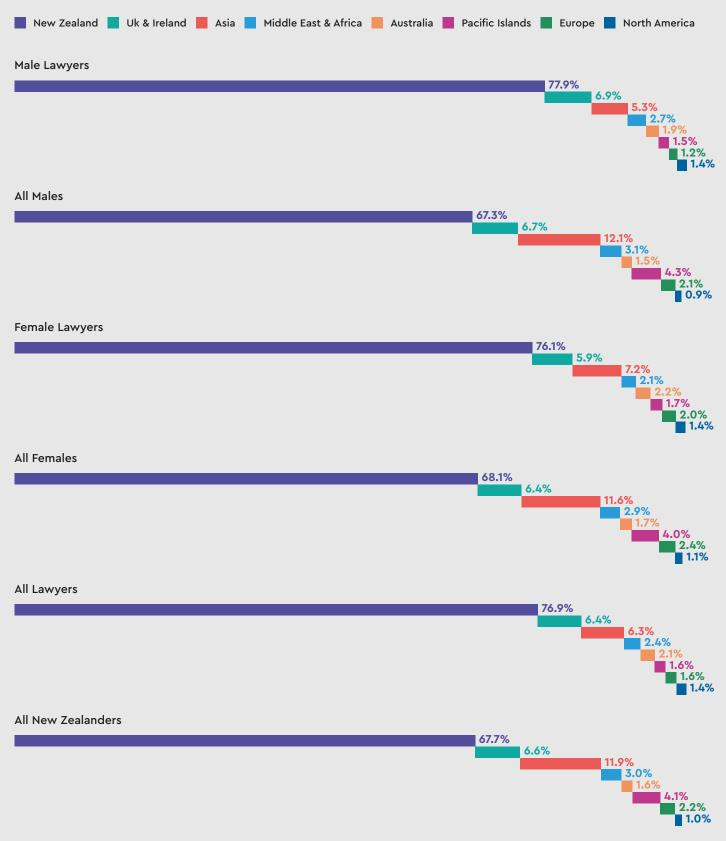
MAIN LAWYER ETHNICITY SELECTION, 15 YEARS AND OVER, CENSUS 2018



### **Birthplace**

Just over three-quarters (76.9%) of New Zealand-resident lawyers were born here. This is higher than the 67.7% of the whole population aged 15 and over who were New Zealand-born.





### Religious affiliation

Among affiliations to major religions with a relatively small number of lawyer adherents were Buddhism (96 lawyers, 0.7%), Islam (66, 0.5%), Latter Day Saints (63, 0.5%), Judaism (60, 0.5%) and Sikhism (33, 0.2%). There were also 51 lawyers who said they belonged to the Jedi religion.

#### MAIN RELIGIOUS AFFILIATIONS, 15 YEARS AND OVER, CENSUS 2018

